





CONGRATULATIONS

on taking the next step in building health savings by investing your HSA dollars in investment funds.¹ Like a retirement account for medical expenses, investing with your HSA can be an effective strategy on your road to retirement. This investing member guide provides helpful insight to help you optimize your investment portfolio and work towards your investing goals. As always, if you have further questions, please call one of our account mentors. They are available every hour of every day at the phone number listed on your card or 866.346.5800.

LET'S GO



MAXIMIZE Your Earnings

The average American couple will need \$301,000° to cover out-of-pocket healthcare costs in retirement. Your HSA can supplement your retirement goals and help you bridge the Medicare gap. By taking advantage of the investment options, you can maximize your tax-free² earning potential and pay for qualified healthcare costs now and in the future.

Options to fit your needs

HealthEquity provides access to investment options to suit your individual comfort level and financial goals:

• Cash account³

HealthEquity's standard, low-interest, cash account. This is the default option when opening an HSA.

• Yield Plus⁴

Allows members to increase their earning potential with minimal risk. Interest rates vary based on your HSA balance, but are higher than our federally-insured interest rates. Funds invested in Yield Plus are not federally-insured, but remain liquid in your HSA for spending or investing as desired. You can opt in and out of Yield Plus from the 'My Account' tab on the HealthEquity member portal by selecting 'Interest Rates' from the 'HSA' menu.

• Varying risk mutual funds¹

HealthEquity provides access to a carefully selected lineup of investments that allow our members to choose the strategy that best first their needs. Manage your investment portfolio personally or enroll in Advisor[™], powered by HealthEquity Advisors, LLC,⁵ for personalized web-based investment advice.

Our complete investment spectrum provides an option for every member regardless of age, HSA balance or investment experience. HealthEquity meets you where you are most comfortable, and provides tools and resources to make investing simpler.





ADVISORTM powered by: HealthEquity ADVISORS, LLC⁵

HealthEquity is proud to be one of the first HSA administrators to provide access to member-level investment advisory services. Advisor[™] is a web-based automated investment advisor accessed through the HealthEquity member portal. Based on your personal risk preferences, Advisor[™] provides advice on which funds to choose, how to diversify your money amongst those funds, and will even implement the suggested portfolio for you.

Personalized guidance

With Advisor[™], a web-based tool, you receive professional guidance and access to convenient online tools to maximize your earning potential. When you sign up for Advisor[™] you will complete a simple personal risk profile. Based on this profile, Advisor[™] provides guidance and management on:

- · How much cash to keep in your HSA
- · How much to invest
- How to optimally diversify amongst the available mutual funds to manage risk and maximize growth potential.

Advice is dependent on your personal risk profile. You are able to edit your risk profile settings on the Advisor[™] page at any time to become more conservative or aggressive. Advisor[™] will adjust your advice based on your changes.

Optimized diversification

As markets fluctuate, Advisor[™] watches various risk and fund quality metrics to make sure your HSA investments are optimally diversified. Unlike traditional HSA investment platforms that offer little to no member level advisory services, Advisor[™] uses your personal risk profile and dispenses individualized advice on:

- Fund selection
- Diversification
- Risk tolerance
- Continued portfolio maintenance



Monitor your money every hour of every day

You can receive ongoing advice, oversight and portfolio maintenance through the webbased tool Advisor[™]. No matter the size of your investment portfolio, valuable guidance and management is available to you through HealthEquity Advisors, LLC⁵.

In a class of our own

HealthEquity is one of the first HSA administrators that offers members access to investment guidance through its subsidiary, HealthEquity Advisors, LLC. Advisor™ offers personalized, web-based advice using your age, profile and personal preferences.

Requirements to invest

There is no minimum balance to participate in our federally-insured cash account, or to enroll in Yield Plus.⁴ In order to invest in mutual funds, your HSA cash balance must meet a minimum threshold. Contact HealthEquity member services at 866.346.5800 or visit the Investments section of your HealthEquity member portal to confirm your plan's threshold.⁶



AutoPilot

3 OPTIONS FOR INVESTING

HealthEquity offers access to three options for investing in mutual funds: Advisor™ AutoPilot, Advisor™ GPS and Self-driven

ADVISORTM AUTOPILOT (powered by HealthEquity Advisors, LLC)⁵ Investments automatically implemented and managed for you

AutoPilot is a full-service option that automatically manages your investments for you. Think of it as your own personal investment chauffer. Based on your personal risk profile, AutoPilot provides:

- Automatic quarterly re-balancing
- Advisor rotates member from mutual fund to mutual fund as the grades of the many available mutual funds to choose from fluctuate.
- · Asset class allocation based on your personal risk profile
- Weekly performance summaries
- Quarterly investment report produced by HealthEquity Advisors, LLC is made available to all HealthEquity investors via the portal

The new Advisor^M pricing that includes both AutoPilot and GPS is 0.05% per month on the average daily invested balance (0.60% per year) with a \$15.00 monthly cap.



ADVISOR[™] GPS (powered by HealthEquity Advisors, LLC) Guidance provided by Advisor[™], implemented by you

GPS provides portfolio guidance, giving you a suggested route to your destination. GPS gives you recommendations for fund selection and allocation based upon your personal risk profile. GPS provides:

- · Recommended portfolio advice
- · Recommended quarterly re-balancing
- Recommended fund & asset class allocation
- Weekly performance summary
- Monitoring & email alerts
- Implement advice button

The new Advisor[™] pricing that includes both AutoPilot and GPS is 0.05% per month on the average daily invested balance (0.60% per year) with a \$15.00 monthly cap.



SELF-DRIVEN (powered by HealthEquity) No guidance provided; directed by you

Self-driven is for those who are confident with their own research and investment knowledge. No advice is given with self-driven investments. The member executes all fund and allocation decisions, though mutual fund research and performance data is provided. You will still have access to:

- HealthEquity's investment funds1
- No fees on trading, no fund minimums
- Quarterly mutual fund report card

HealthEquity offers the Investor Choice fund lineup of low-cost mutual funds with a monthly investment administration fee. Investor Choice is a lineup of mutual funds which provides flexibility for members to reflect their investment philosophies and strategies. Other than the monthly investment administration fee and the respective mutual fund expense ratio there are no trading costs, commissions or fund minimums.

	ADV powered by: HealthE		
	AutoPilot	GPS	Self-driven
Advice type	Full service	Guidance	None
Implementation and timing	Automatic	Member ⁷	None
Advised portfolio rebalancing	Automatic	Member	None
Advised fund rotation	Automatic	Member	None
Advised category rotation	Automatic	Member	None
Portfolio alerts	Yes	Yes	No
Weekly performance summary	Yes	Yes	No
Monthly investment advisory fees	.05% (\$15 m	onthly fee cap)	None
Monthly investment administration fees		.03% (\$10 monthly fee cap)*	

GET STARTED:

- **1** Log into the member portal.
- 2 Select 'Investments' from the 'My Account' tab.

Select which investment level suits your investment goals.

- A. Advisor[™] provides investment advice.⁵
- B. Self-driven allows you to manage your investments and trades yourself.

Before you begin...

In order to invest, your HSA cash balance needs to reach a certain investment threshold. Once you meet this threshold, you are able to invest any additional dollars into your portfolio. Your threshold may vary. Your specific threshold for investing is shown on the signup page.

ADVISORTM (powered by HealthEquity

HealthEquity Advisors, LLC)⁵

If you select Advisor[™] you are directed to the Advisor[™] investment tool to complete a brief questionnaire to select your desired service level and establish your personalized investment and risk profile. Advisor[™] uses this profile to monitor your investments and ensure your portfolio constantly reflects your preferences. Your personal profile assesses:

- · How much you would like to keep available as cash in your HSA
- Whether investment balance changes are required to maintain your desired cash amount
- Elect age-based allocation or override and choose your own investment goals ranging from Income to Aggressive Growth
- Your optimism toward the market in the short-term

SELF-DRIVEN

If you select 'Self-driven', continue with these additional steps:

Review and invest in available funds.

Specify your reserve amount, review funds and select funds to invest in by indicating your desired percentage allocation.



Review and agree to terms.

Review the investment terms and accept and save.



Optimize your investments.

Select from two optional investment features:

- Automatic investing: Maximize earning potential by electing to automatically invest any balance above the pre-determined reserve amount.
- Automatic portfolio rebalancing: Maintain your desired level of asset allocation automatically so that it is consistent with your desired risk preference.



HealthEquity team member

ACCOUNT MENTORS

Helpful support for our members is available every hour of every day

Our team of specialists based in Salt Lake City are available 24 hours a day, providing members with the tools and information they need to optimize their health savings accounts.

INVESTMENT PORTAL GUIDE

Your online investment desktop is a powerful tool that gives you access to all of your investment account management features. To access your investments, visit www.myHealthEquity.com. The portal is best experienced using current versions of Internet Explorer, Firefox, Chrome or Safari.

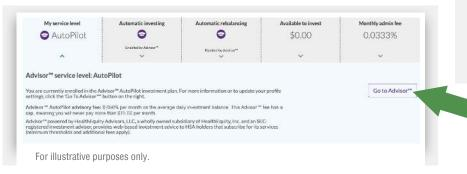
	Account Claims	& Paymenta Docs & Forms Resou	rces				O He	lo 🔍 Contact
Inve	stment	Desktop						
						IS Visit t	he Investment Ed	ucation Center
	over period \$ 39.13	Return over period % 32.4%		ment balance .72.53			Allocations	
4000 3000 2000 1000							99% .Harter afreacher	
0 017	Jan Pub 3 3M	May Ape May Jam Jul 6M IY	Aug Sep 3Y	Oct Nov SY	Dec SOY	 Bonds 	Stocks C Alter	matives
	My service level	Automatic investing Disubled		rebalancing		le to invest 0.00	Monthly a	
		4		~		<u>^</u>		6
Your a thresh Click ti	he button to the rig	nvest is the available cash in your HSA (\$	ni.			Trade	ViewTra	de Options
Your a thresh Click ti	mount available to i old of \$0.00	invest is the available cash in your HSA (\$	ni.	e minimum invest portfolio targe		Trade		
Your a thresh Click ti	mount available to i old of \$0.00 he button to the rig My portfolio All Stocks	nivest is the available cash in your HSA (\$ ht to view your investment trading option Portfolio performance	ni.			Trade Shares @ baid		
Your a thresh Click ti SHOW:	mount available to i sid of \$0.00 he button to the rig My portfolio All Stocks N	Next is the available cash in your HSA (5 ht to view your investment trading option Portfolio performance Bonds Alt Other	na. Manage Class ø	portfolio targe	ets Est.N. ø	Shares o	View trz Closing o	Insaction histor
Your a thresh Click ti SHOW: Fund *	My portfolio All Stocks X	Next is the available cash in your HSA (\$ Next is the available cash in your HSA (\$ Portfolio performance Bonds Alt Other ane ANGUARD TOTAL BOND MARKET IDX	na. Manage Class ø	portfolio targe Target% allocation	Est. N & holding	Shares & held	View tra Closing ¢ price	Insection history Closing & value
Your at thresh Click ti SHOW: Fund + VBMP	My portfolio All Stocks X V X	Portfolio performance Portfolio performance Bonds Alt Other anne ANGUARD TOTAL BOND MARKET IDX STURUS ANGUARD INFLATION-PROTECTED	ns. Manage Class @	Target % + affocation 15.0%	Est.N ¢ holding 14.6%	Shares beld 68.309	View trz Clasing • price \$11.05	Resing ¢ Value \$754.81

For illustrative purposes only.

ADVISOR[™]

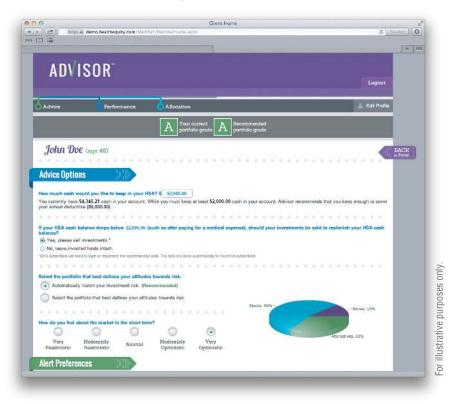
Accessing Advisor⁵ after your initial set-up:

- 1. Log into the member portal.
- 2. Select 'Investments' from the 'My Account' tab.
- 3. Select the 'My service level' tab within the 'Investment Desktop' and click on the 'Go to Advisor' button. This will take you to the HealthEquity Advisors, LLC website.



Editing your Advisor[™] personal risk profile:

You can edit your profile and investing level of service at any time by selecting 'Edit Profile' in the top corner of the Advisor[™] platform. Selecting self-driven will cancel Advisor[™] services, but will not sell your investments.



Cancel at anytime...

You are able to cancel Advisor[™] at any time by going to 'Edit Profile' and selecting 'Self-driven', which will cancel your subscription to Advisor. Keep in mind that cancelling will not initiate any sales of current investments.

ADVISOR[™] PAGES OVERVIEW

Advice page

If you select AutoPilot or GPS, you will have access to the Advice page. Here you will see:

- Your portfolio grade
- The recommended portfolio
- Advised allocation

Portfolio grades are a combination of the weighted peer performance average of multiple funds held in your portfolio and how well you are diversified for risk management. You will see the grade of your current portfolio and the grade of the recommended portfolio. The ultimate goal is to receive an A. Advisor⁵ will help you get there.

Recommended portfolio displays Advisor's™ recommended advice, and by clicking 'Show Recommended Trades,' you will see the Sells (which funds will be sold), Buys (which funds will be purchased), and Holds (funds you should keep) to get you to the recommended portfolio.

If you use AutoPilot, you don't need to take any action.

If you use GPS, you will need to select 'Implement Advice' on the upper right-hand side of the page to confirm the trades.

			-	-	-	<u>]</u> #
ADVISOR"						Logout
Advice Performance	• 0	Allocation	_			🛓 Edit Profile
		A Your current A	Recommended portfolio grade			
						_
Advice						BAC
muuc						
		Don't worry, your Advisor	AutoPilot is cooling			ommended
Recommended Trades	8	trades will be done for you dependent upon your profil	. Trades take 3-51	business days.	. The trades executed by	AutoPilot are
Sells						
Donn				1000	Desse	1
			Cur			nmended
Name	Ticker	Category	Balanee	Percent	Balance	Percent
Name Artisan International Valua Investor	Ticker ARTKX	Category Doveloped Non US				
			Balance \$155.01	Percent	Balance \$16.91	Percent
	ARTKX	Developed Non US	Balance \$155.01	Percent 13.42%	Balance \$16.91	Percent 1.48%
Artisan International Valua Investor Buys	ARTKX	Doveloped Non US	Balance S155.01	Percent 13.42%	Balanoo \$16.91 Recon	Percent 1.48%
Artisan International Valua Investor Buys Name	ARTKX	Developed Non US	Balance S155.01 Cur Balance	Percent 13.42%	Balance \$16.91 Recon Balance	Percent 1.48% nmended Percent
Artisan International Value Investor Buys Name PIMCO Bas: Return R	ARTKX Ticker PRRX	Calegory TIPS	Balance S155.01 Cur Balance S0.00	Percent 13.42%	Balance \$16.91 Recon Balance \$6.56	Percent 1.48% mmended Percent 0.57%
Artisan International Value Investor Buys Name PINCO Fasi Return R Metropolitan West Total Return Bond M PINCO Foreign Bond (USD-Hadged D	ARTKX Ticker PRRX MWTRX PFOOX	Category TIPS Magrogate Bonds Infermational Bonds	Balance 8155.01 Balance 90.00 90.00 90.00 90.00	Percent 13.42% Percent 0.00% 0.00% 0.00%	Balance \$10.01 Pecon Balance \$6.56 \$6.58 \$6.58	Percent 1.48% mmended Percent 0.57% 0.57%
Artisan International Value Investor Buys Name PIMCO Real Return R Metropolitan West Total Return Bond M PIMCO Foreign Bond (USD-Hadged) D SunAmrece Founded Divided Strategr	Ticker PPRRX WWTRX PFODX FDSAX	Collegory TPPS EAggrogate Bonds EArgrogate Bonds Elarge Cas Equity	Balance S155.01 Balance S0.00 S0.00 S0.00 S0.00 S0.00 S0.00 S0.00	Percent 13.42% Percent 0.00% 0.00% 0.00% 0.00%	Balance \$16.01 Balance \$6.58 \$5.58 \$16.91	Paraant 1.48% Paraant 0.57% 0.57% 1.48%
Artisan International Valua Investor Buys Name PIACO Heal Return R Metropolitan West Total Return Bond M Metropolitan West Total (Return Bond M Metropolitan West Total (Return Bond M SanAmorica Fesuered Dividend Strategy Nachvia	Ticker PRRX MWTRX PFODX FDSAX NICSX	Category TIPS Magropate Bonds Inferentional Bonds Large Cap Equity Livid Cap Equity	Balance S155.01 Balance S0.00 S0.00 S0.00 S0.00 S0.00 S0.00 S0.00	Percent 13.42% Percent 0.00% 0.00% 0.00% 0.00% 0.00%	Balance \$16.91 Balance \$6.58 \$6.58 \$6.58 \$16.91 \$16.91	Percent 1.48% Percent 0.57% 0.57% 1.48% 1.48%
Artisan International Value Investor Buys Name PIMCO Res: Return R Metropolitan West Total Return Bond M PIMCO Foreign Bond (USD-Hedged) D SunAmorca Facebaued Dividend Strategy Nethvise Logal Mazon CoceRhidge Small Cap Gr A	Ticker PPRRX WWTRX PFODX FDSAX	Calegory TIPS KAgrogate Bonds Inframinianalonal Bonds Inframational Bonds Inframational Bonds Bond Cap Equity EMail Cap Equity	Balance 3155.01 Ealance 30.00 30.00 30.00 30.00 30.00 30.00 30.00 30.00 30.00	Percent 13.42% Percent Parcent 0.00% 0.00% 0.00% 0.00% 0.00%	Balance \$16.01 Balance \$6.58 \$6.59 \$6.59 \$16.91 \$16.91 \$16.91	Paraant 1.48% Paraant 0.57% 0.57% 1.48%
Artisan International Valua Investor Burgs Immediate Chair Reference R Metacozitan West Total Renum Bend M Metacozitan	ARTKX Ticker PRRAX MWTRX PFDGX PFDGX NIGSX SASMX DFEGX HEPFX	Contegory Contegory Events	Balance \$155.01 Balance 00.00 \$0.00 \$0.00 \$0.00 \$0.00 \$0.00 \$0.00 \$0.00 \$0.00 \$0.00 \$0.00 \$0.00	Percent 13.42% Percent 0.00% 0.00% 0.00% 0.00% 0.00% 0.00% 0.00%	Balance \$16.01 Balance \$5.50 \$5.59 \$76.81 \$76.81 \$76.91 \$76.91 \$76.93	Percent 1.48% Percent 0.57% 0.57% 1.48% 1.48% 1.48% 1.48% 1.48%
Artisan International Valua Investor Buys Name PIMCO Rasi Return R Meteosonitan West Total Return Bond M PIMCO Resign Bord (USD-Hadged) SunAmrona Founded Dividind Strategy Netrose um Oncelfridge Small Cap Gr A Diefenaie Emergy Madriel Scotter EMS Ret Entate Value Opportunity P Foldlig Advised Materials T	ARTKX Ticker PRRRX MVTRX PFD0X FD5AX NG5X SASMX DPE0X HLPPX HLPPX FMFTX	Contegory TIPS Lographics Contegory TIPS Lographics Contegors Conte	Balanee \$155.01 Balanee \$0.00 \$0.	Percent 13.42%	Balance \$10.01 Balance \$6.50 \$6.50 \$10.51 \$10.51 \$10.51 \$10.51 \$10.51 \$10.51 \$10.51 \$10.51 \$10.51	Percent 1.48% mmended Percent 0.57% 0.57% 1.48% 1.48% 1.48% 1.48% 1.48% 1.48%
Artisan International Valua Investor Burgs Immediate Chair Reference R Metacozitan West Total Renum Bend M Metacozitan	ARTKX Ticker PRRAX MWTRX PFDGX PFDGX NIGSX SASMX DFEGX HEPFX	Contegory Contegory Events	Balance \$155.01 Balance 00.00 \$0.00 \$0.00 \$0.00 \$0.00 \$0.00 \$0.00 \$0.00 \$0.00 \$0.00 \$0.00 \$0.00	Percent 13.42% Percent 0.00% 0.00% 0.00% 0.00% 0.00% 0.00% 0.00%	Balance \$16.01 Balance \$5.50 \$5.59 \$76.81 \$76.81 \$76.91 \$76.91 \$76.93	Percent 1.48% Percent 0.57% 0.57% 1.48% 1.48% 1.48% 1.48% 1.48%
Artisan International Valua Investor Buggs Name PIMCO Basi: Return R Metcopolitari Weat Total: Return Bord M Ketopolitari Weat Total: Return Bord M SanArrona: Focused Dividend Strategy Netiona Logg Macon OceaPirdgo Small Cap Gr A Diefanas Energy Machel Court Return Real Estato Value Opportunity P PIMCO Commodity Real Ret Bitst D	ARTKX Ticker PRRRX MVTRX PFD0X FD5AX NG5X SASMX DPE0X HLPPX HLPPX FMFTX	Contegory FTIP5 Endport E	Balanee \$155.01 Balanee \$0.00 \$0.	Percent 13.42%	Balance \$16.01 Balance \$5.50 \$5.50 \$16.51 \$16.51 \$16.51 \$16.51	Percent 1.48% mmended Percent 0.57% 0.57% 1.48% 1.48% 1.48% 1.48% 1.48% 1.48%
Artisan International Value Investor Burge Name Metosopitan West Total Return Bond M FilhCO Foreign Bord (USD-Hedged) D SanAmera Focused Divided Stratager, D SanAmera Focused Divided Stratager, SanAmera Focused, SanAmera Focuse	ARTKX Ticker PRRBX MWTBX PFO0X FDSAX NIOSX SASMX DFEGX HEPX FMFTX PCRDX	Contegory FTIP5 Endport E	Balance \$155.01 Balance \$0.00 \$0.00 \$0.00 \$0.00 \$0.00 \$0.00 \$0.00 \$0.00 \$0.00 \$0.00 \$0.00 \$0.00 \$0.00 \$0.00 \$0.00	Percent 13.42% Percent Parcent 0.00% 0.	Balance \$16.01 Balance \$5.50 \$5.50 \$16.51 \$16.51 \$16.51 \$16.51	Percent 1.48% mmended Parcent 0.57% 0.57% 0.57% 1.48% 1.48% 1.48% 1.48% 1.48% 1.48%
Artisan International Valua Investor Bugs Mana PMACD Steam 1 Methods Internet Methods Internet Methods Internet Methods M	ARTKX Ticker PRRRX MWTRX PEDGX FDSAX NGSX SASMX DREGX HLPPX FMFTX PCRDX	EDovidipint Nen US Calegory * Type state Breds Preparation Ends Rungo Cas Eanity KMC Cas Enalty Elimony of Nen US FFETT Filterum Nen US FFETT Filterum Nen US	Balance 3155.01 Balance 30.00 30.00 30.00 30.00 30.00 30.00 30.00 30.00 30.00 30.00 30.00 30.00	Percent 13.42%	Balance \$10.01 Balance Balance \$5.50 \$5.50 \$5.50 \$5.50 \$10.51 \$10.51 \$10.51 \$10.51 \$10.51 \$10.51	Percont 1.48%. Percont 0.57%. 0.57%. 0.57%. 1.48%. 1.48%. 1.48%. 1.48%. 1.48%. 1.48%. 1.48%. 1.48%.
Artisan International Value Investor Burge Name Metocopitan West Total Resum Bond M MinOD Foreign Bond (ISDR-Hedged) D SunAmorea Foreigned Value Spectra (Total Results Results Total Results Value Spectra (Total Results Value Spectra (Total Results Value Spectra (Total Results Results Value Spectra (Total Results Results Value Spectra (Total Results Results Value Spectra Results Results Value Spectra Results Results Results Value Results Re	ARTKX Ticker PEREX MWTEX PEODX FDSAX NOSX SASMX DFEGX HEPEX FMETX PCRDX Ticker	Echovidhpiot Nen US Collegary 11/1/5 Magnoptic Informations Rande Lurge Cas Early Min Cas Early Min Cas Early Min Cas Early Effert RACTION Failure RACTION FAIlure R	Balance 3155.01 Balance 50.00 50.00 50.00 50.00 50.00 50.00 50.00 50.00 50.00 50.00 50.00 50.00 50.00 50.00	Percent 13.42% Percent 0.00% 0.0%	Balance \$16.91 Balance \$0.55 \$0.56 \$0.56 \$0.56 \$0.56 \$0.56 \$0.56 \$0.57 \$0.57 \$0.51 \$0.51 \$0.51 \$0.51 \$0.51 \$0.51 \$0.51 \$0.51 \$0.51 \$0.51 \$0.51 \$0.51 \$0.51 \$0.55 \$	Percont 1.49%, mmended Percont 0.57%, 0.57%, 1.49%, 1.4
Artisan International Value Investor Buyus Name PIACO Base Refum R Metosofistic West Total Result Body Bunkmons Focused Dividend Strategy Logg Macan Occellings Real Cap Br A Dishawa Emergy Makek Cordin REMS Real Estats Value Opportunity P PIMOD Commodity Real Res Bitst D HORDS	ARTKX Ticker PRRRX MWTRX PEDGX FDSAX NGSX SASMX DREGX HLPPX FMFTX PCRDX	EDovidipint Nen US Calegory * Type state Breds Preparation Ends Rungo Cas Eanity KMC Cas Enalty Elimony of Nen US FFETT Filterum Nen US FFETT Filterum Nen US	Balance 3155.01 Balance 30.00 30.00 30.00 30.00 30.00 30.00 30.00 30.00 30.00 30.00 30.00 30.00	Percent 13.42%	Balance \$10.01 Balance Balance \$5.50 \$5.50 \$5.50 \$5.50 \$10.51 \$10.51 \$10.51 \$10.51 \$10.51 \$10.51	Percont 1.48%. Percont 0.57%. 0.57%. 0.57%. 1.48%. 1.48%. 1.48%. 1.48%. 1.48%. 1.48%. 1.48%. 1.48%.

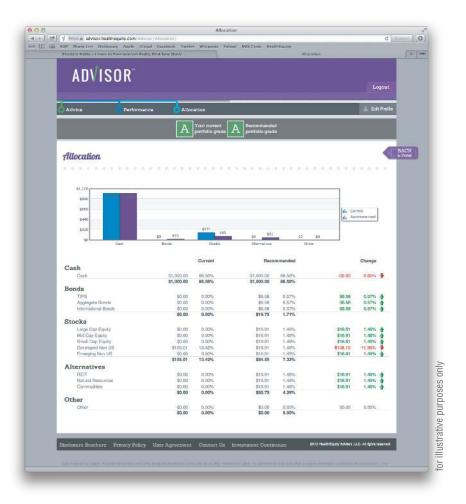
Performance page

The Performance page in Advisor⁵ provides the performance of funds (including current losses and gains), a breakdown of portfolio grades, historical growth of your money, current portfolio information and your recommended portfolio.



Allocation page

The Allocation page in Advisor⁵ displays the structure of your portfolio between cash, bonds, stocks, alternatives and other. This provides a quick overview of your portfolio and its level of diversification.



Tips:

- Funds that are 'Closed' to new investments can only be sold, not bought.
- There is never a transaction cost associated with investing in mutual funds in your HealthEquity HSA. There is no fee charged to buy or to sell shares.
- Investor Choice funds in addition to the fund operating expense have a monthly investment admin fee of .03% (\$10 monthly fee cap).* Advisor™ fees are also charged separately.

SELF-DRIVEN

Viewing your portfolio:

- Log into the member portal.
- Select 'Investments' from the 'My Account' tab.

Adding funds to your portfolio:

0

2

1

2

3

1

2

- From the 'Investment Desktop,' select 'Manage portfolio'.
- Enter the desired target allocation by simply adding the percentage you would like to allocate to each fund here.
- 3 Click 'Save Targets'.

Editing your portfolio:

- From the 'Investment Desktop' select 'Manage Portfolio'.
- Edit the desired target allocation by simply adding the percentage you would like to allocate to each fund here.
- Click 'Save Targets'.



Fund research

Hover your mouse over the fund symbol to see a menu from which you can access a fund's prospectus and research summary.

Buying/selling investments:

- From the 'Investment Desktop' select 'Trade'.
- 2 Enter a dollar amount to buy or sell according to your target holdings and select either 'Review Buy' or 'Review Sell'.
- 3 If you would like to invest outside of your target holding parameters, you can buy or sell shares of any of your portfolio funds individually by selecting 'View Available Trades'.
- 4 Click 'Trade'.

1

Viewing fund performance:

- From the 'Investment Desktop' select 'Portfolio Performance'.
- 2 Here you can view overall fund performance, investment history and your percent of return. You can edit report dates and you can choose to view all funds or the performance of each fund individually.¹

IMPORTANT INFORMATION

- 1. Investments made available to HSA holders are subject to risk, including the possible loss of the principal invested, and are not FDIC or NCUA insured, or guaranteed by HealthEquity, Inc. Investing through the HealthEquity investment platform is subject to the terms and conditions of the Health Savings Account Custodial Agreement and any applicable investment supplement. HSA holders making investments should review the applicable fund's prospectus. Investment options and thresholds may vary and are subject to change. Consult your advisor or the IRS with any questions regarding investments or on filing your tax return.
- 2. HSAs are never taxed at a federal income tax level when used appropriately for qualified medical expenses. Also, most states recognize HSA funds as tax-free with very few exceptions. Please consult a tax advisor regarding your state's specific rules.
- Health savings account (HSA) cash balances are held at FDIC-insured or NCUA-insured institutions and are eligible for federal deposit insurance, subject to applicable requirements and limitations.
- 4. Yield Plus is a non-federally-insured group funded annuity agreement. Current interest rates, terms and conditions are available on the member portal.
- 5. Investments available to HSA holders are subject to risk, including the possible loss of the principal invested and are not FDIC or NCUA insured, or guaranteed by HealthEquity, Inc. HealthEquity, Inc. does not provide financial advice. HealthEquity Advisors, LLC™, a wholly owned subsidiary of HealthEquity, Inc. and an SEC-registered investment adviser, does provide web-based investment advice to HSA holders that subscribe for its services (minimum thresholds and additional fees apply). HealthEquity, Advisors, LLC also selects the mutual funds offered to HSA holders through the HealthEquity, Inc. platform. Registration does not imply endorsement by any state or agency and does not imply a level of skill, education, or training. HSA holders making investments should review the applicable fund's prospectus. Investment options and thresholds may vary and are subject to change. Consult your advisor or the IRS with any questions regarding investments or on filing your tax return.
- 6. If your HSA cash balance falls below the minimum investment threshold, there are no consequences to your investments. It simply means you will not be allowed to invest any more money until your balance exceeds the investment threshold again. Your investment balance is separate from your HSA cash balance. Medical expenses will only deduct from your HSA cash balance. To use investment funds to pay for claims, you must first sell shares, and funds are then automatically deposited back into your HSA cash balance.
- 7. Any investing fees are charged to your HSA cash account on the same day each month corresponding to your subscription date, and appear on your monthly statement. If your balance is not sufficient to pay the fees, billing will postpone until more money arrives. Multiple months of unpaid Advisor™ fees may result in suspended access until an HSA contribution is made. Advisor will not sell investments to settle any unpaid fees, though you can initiate the sale of funds in "Edit Profile" by changing the cash setting to the amount you want available in your HSA cash balance. You are able to cancel Advisor at any time by going to "Edit Profile" and selecting "Self-driven", which will cancel your subscription to Advisor. Keep in mind that cancelling will not initiate any sales of current investments.

HealthEquity does not provide legal, tax or financial advice. Always consult a professional when making life-changing decisions.

15 West Scenic Pointe Drive Draper, UT 84020 info@healthequity.com | www.HealthEquity.com

 $\label{eq:copyright} \verb"Copyright" @ 2020 HealthEquity, Inc. All rights reserved. \\ \verb"HSA_InvestmentGuide_Feb_2020" \\ \verb+ HSA_InvestmentGuide_Feb_2020" \\ \+ HSA_InvestmentGuide_Feb_2020" \\ \+$